# **MoneySpot Investment Fund**

We Lend. You Invest.

## FUND PERFORMANCE 30 November 2022

FUND DETAILS	COMMENCED	Assets	PRICE
Class A	April 2017	\$28.4m	1.00
Class B	April 2021	\$23.2m	1.00
Wholesale	May 2022	\$20.0m	1.00
Total Assets		\$71.6m	
DISTRIBUTION	CLASS A	CLASS B	WHOLESALE
¢ per Unit	1.055	1.21	1.66

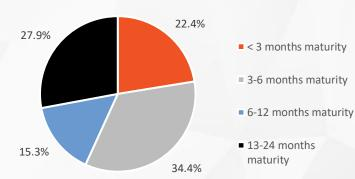


Performance <sup>1</sup>	A CLASS	<b>B</b> CLASS	WHOLESALE
1 Month	1.1%	1.2%	1.7%
1 Month (Annualised)	12.8%	14.8%	20.2%
3 Month	3.2%	3.7%	4.9%
6 Month	6.6%	7.7%	10.4%
Calendar YTD	12.4%	14.1%	11.7%
1 Year	13.6%	15.4%	-
3 Years	46.2%	-	-
Since Inception	101.4%	26.5%	11.7%

#### **INVESTED POSITION**

Cash & Cash Equivalents	1.7%
Notes	98.3%

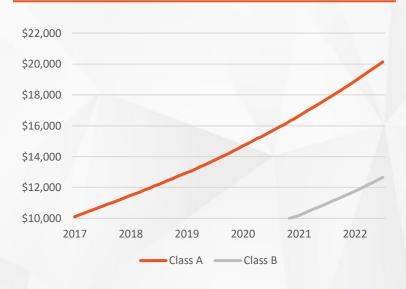
#### TERM STRUCTURE OF NOTES

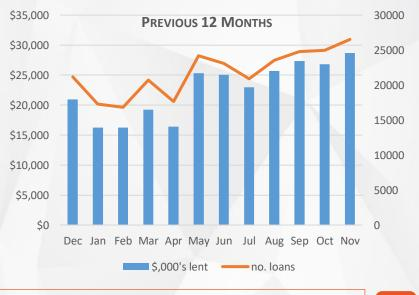


#### LOAN INVESTMENT SUMMARY<sup>2</sup>

Loans issued to date	781,595	
Funds lent to date (\$000's)	656,109	
Average Loan Size (Last 6 months)	\$1,090.29	
Average Bad Debt	6.59%	
Average Loan Duration	~2 months	
Collection Speed (< 120 days)	~90%	
Repayment Frequency (< 14 days)	~90%	
Arrears Write-off Policy	100 days non-performance	

### CUMULATIVE RETURN SINCE INCEPTION<sup>1</sup>





MoneySpot Investment Fund ARSN 616929849

(🚱) invest.moneyspot.com.au

🜭 1300 680 204

@

First floor, 7-11 Little Buckingham Street, Surry Hills NSW 2010

## **MoneySpot Investment Fund**

We Lend. You Invest.



#### NOTES

1. Investment returns are unaudited and calculated using the NAV unit price for respective classes (i.e. pre-tax, net of fees and costs) and assume reinvestment of distributions. The investment returns depicted in the graph are cumulative on A\$10,000 invested since inception assuming reinvested distributions. Past performance is not a reliable indicator of future performance.

2. The Loan Investment Summary table represents loans made by MoneySpot Finance Pty Ltd, a credit licensee and associated company of MSI Funds Management Limited, the responsible entity. The Fund lends money to MoneySpot Finance at an arm's length basis and at normal commercial terms. MoneySpot Finance on-lends those funds to thousands of consumers every month, as depicted in the chart above.

Unit Price where quoted is calculated using the gross assets less liabilities including fees, costs and the provision for distributions payable. Fund asset values have been calculated using unaudited data for the month being reported

Average Bad Debt is calculated by taking the previous 12 months average bad debt once any given month is fully collected. It generally takes 12 months for loans made in any given month to be fully collected and any outstanding loans referred for collection, written off or sold.

#### DISCLAIMER

The Information in this document is current as at 30 November, 2022.

This document has been prepared by the management of MSI Funds Management Limited (MSI) (ACN 614 077 995), Responsible Entity of the MoneySpot Investment Fund (AFSL 491268). MSI believes that the information contained herein is accurate at the time of publication, however, to the fullest extent permitted by law, MSI disclaims all liability for itself, its directors and its associates in respect of the contents of this document.

This document should be regarded as general information only rather than advice. In preparing this document, MSI did not take into account the investment objectives, financial situation and particular needs of any individual person.

Investors must consider the <u>Product Disclosure Statement</u> before making a decision to invest in the Fund. The PDS contains important information about investing in the Fund, and it is important investors obtain and read a copy of the PDS before making a decision about whether to acquire, continue to hold or dispose of units in the Fund. Investors should also consult a licensed financial adviser before making an investment decision in relation to the Fund. Defined terms in this document have the same meaning as in the PDS. A paper copy of the PDS and continuous disclosures may be obtained by phoning us on 1300 680 204.

The information contained in this document is presented for informational purposes only and is not to be construed as a solicitation or an offer or recommendation to buy or sell any units. Any opinions expressed in this document may be subject to change. The information must not be used by investors as a substitute for the exercise of their own judgment and investigation.

MoneySpot Investment Fund ARSN 616929849





First floor, 7-11 Little Buckingham Street, Surry Hills NSW 2010